

COLLECTION

Home Plans from 1200 to 2750 square feet








My Perfect Day




My Coastal home... is a reflection of my style, an extension of my dreams, and a frame for the portrait of my life.

My Hero





My Neighborhood ... My Home



24-0 -

) (Master Master Bath Suite $11^{2} \times 12^{0}$ Bedroom 3 $11^2 \times 9^2$ Bath WD 50-0 Bedroom 2 $11^{2} \times 10^{2}$ Utilit. 00 Kitchen • Living 112× 180 Dining $11^{2} \times 9^{0}$

Bayside Retreat I 3 Bedrooms • 2 Baths 1200 sq. ft. Living Area

For elevated piling/pier foundations, a site built enclosed entry from grade level can be built at stair areas showing ***** symbol.

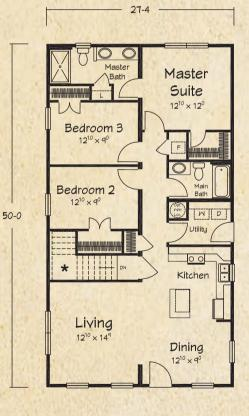
Artist's renderings depict homes as they may be built on a typical site. Renderings may show optional or site installed features. Some elevations include uniquely designed standard features. Refer to Ritz-Craft's "Coastal Lifestyle Benchmark Specifications & Shop Drawings" to review standard and optional features. Be sure to thoroughly discuss all aspects of your building project with your selected homebuilder.

the Bayside Retreat PLANS


The Bayside plans are designed to make the most of sites with a view from the front porch. The open, front-facing great room ties nicely into the outdoor space.

Bayside Retreat II

3 Bedrooms • 2 Baths 1367 sq. ft. Living Area



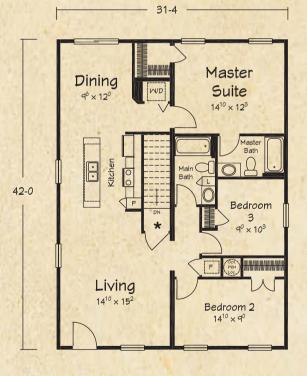




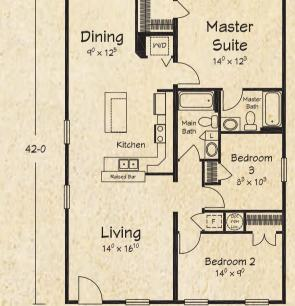
the Bayville RANCH PLANS

The compact Bayville plans can make the most of a smaller home site. The wide open floor plan is great for entertaining and provides access to front porch or rear deck views.

Bayville II 3 Bedrooms • 2 Baths 1316 sq. ft. Living Area



Bayville I 3 Bedrooms • 2 Baths 1260 sq. ft. Living Area



30-0 -



Floor plan exterior dimensions and interior room sizes are generally accurate but may have been "rounded" for brochure plans. Always refer to Ritz-Craft provided prints for actual dimensions.

www.Ritz-Craft.com

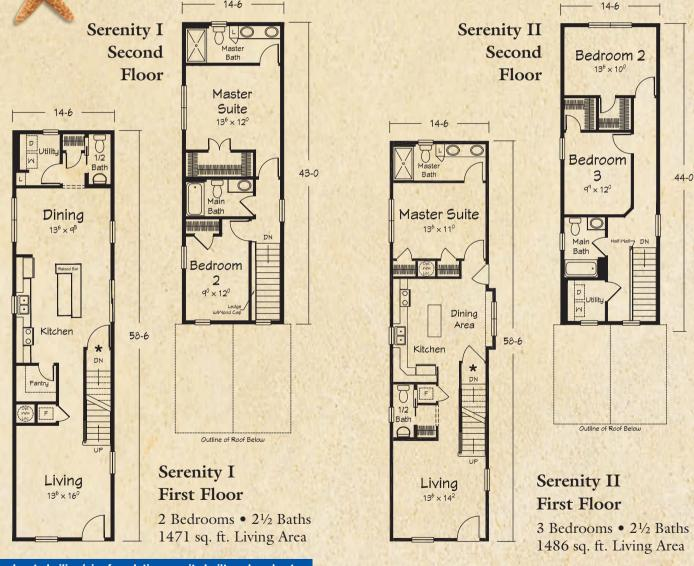
2



the Serenity I & Serenity II TWO STORY PLANS

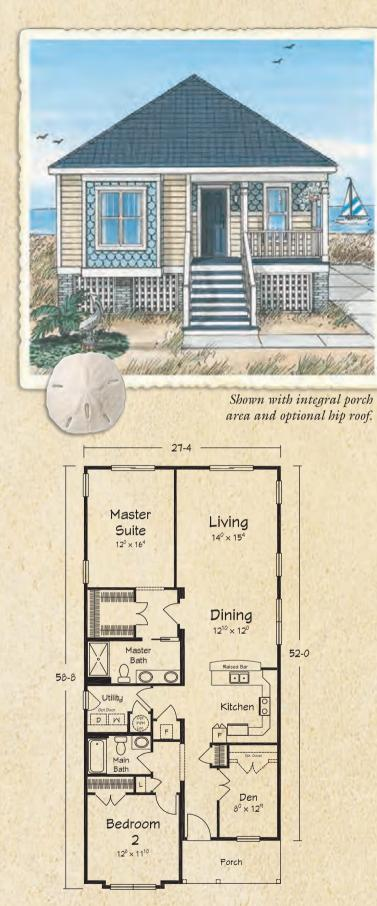
The Serenity plans are designed to be built on the narrowest of home sites. These unique plans provide surprisingly large living spaces and can provide good access to your site added outdoor space.

Shown with site-built front porch and side deck.



For elevated piling/pier foundations, a site built enclosed entry from grade level can be built at stair areas showing * symbol.





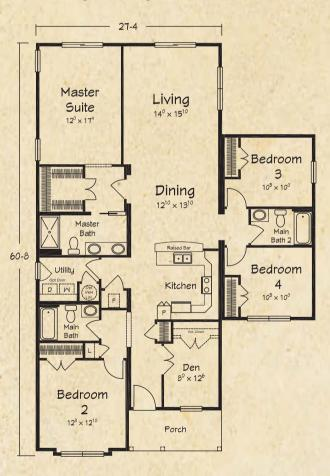
Daybreak II 2 Bedrooms • 2 Baths 1507 sq. ft. Living Area

the Daybreak COTTAGE PLANS

This unique design provides front entry from the street side and also allows for great, rear facing views from the main living areas and from the master bedroom. The design of the Daybreak Cottage will allow you to take full advantage of the special views from your home site.

Daybreak III

4 Bedrooms • 3 Baths 1940 sq. ft. Living Area




*Exterior grade porch framing, deck materials and posts must be ordered as options or site-finished.

Coastal Lifestyle COLLECTION Floor pla

Floor plan exterior dimensions and interior room sizes are generally accurate but may have been "rounded" for brochure plans. Always refer to Ritz-Craft provided prints for actual dimensions.

www.Ritz-Craft.com

4



27-4

M

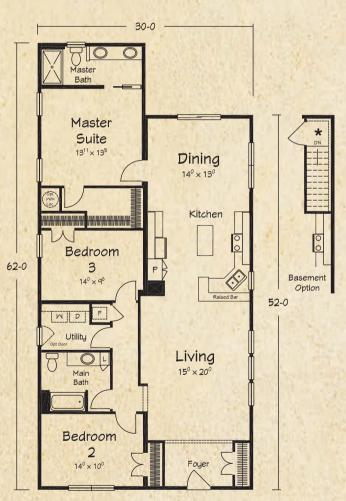
Master Bath

the Harbor View BUNGALOW PLANS

The cute and functional Harbor View plans offer wide open living space for gatherings and nicely secluded bedroom areas. Just add family and friends.

Harbor View III

3 Bedrooms • 2 Baths 1710 sq. ft. Living Area



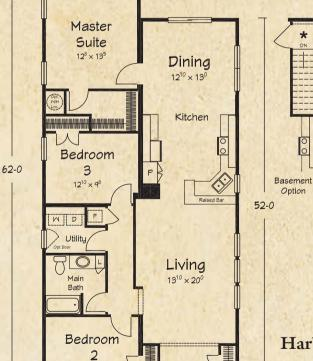
Harbor View II

3 Bedrooms • 2 Baths 1558 sq. ft. Living Area

For elevated piling/pier foundations, a site built enclosed entry from grade level can be built at stair areas showing ***** symbol.

 $12^{10} \times 10^{0}$

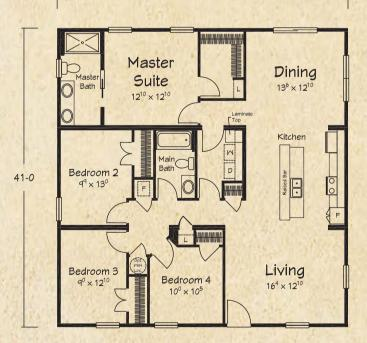






the Sailview RANCH PLAN

Need four bedrooms in a single level home? The Sailview may be the perfect plan for your family! You'll all enjoy the Sailview's open and functional design.



40-0




Optional Basement Stairs with 36" Landing Reduces MBR to $12^{0} \times 12^{10}$, Dining to $10^{10} \times 12^{10}$

Sailview I 4 Bedrooms • 2 Baths 1640 sq. ft. Living Area

Coastal Lifestyle

Floor plan exterior dimensions and interior room sizes are generally accurate but may have been "rounded" for brochure plans. Always refer to Ritz-Craft provided prints for actual dimensions.

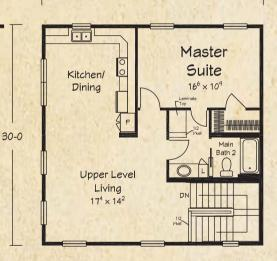
6



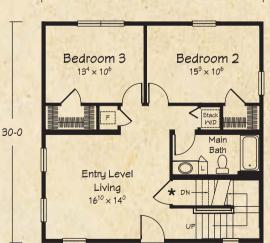
the Salt Air III TWO STORY PLAN

This "upside-down" two story plan has the main living areas on the second floor to maximize views. The compact plan leaves room for large front and rear porches or decks.

> Salt Air III Second Floor



30-0



30-0

Salt Air III **First Floor** 3 Bedrooms • 2 Baths 1800 sq. ft. Living Area

Alternate

Kitchen/Dining Area

For elevated piling/pier foundations, a site built enclosed entry from grade level can be built at stair areas showing * symbol.





Dolphin III Main Level

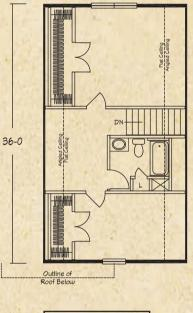
3 Bedrooms • 2½ Baths 1880 sq. ft. Living Area (includes 720 sq. ft. of upper level area)



the Dolphin III CAPE PLAN

This home has charm and style in an affordable, smaller design. Functional plan elements provide larger home features in this compact and comfortable plan.

Dolphin III Upper Level




12/12 pitch roof is standard.

Total "sq. ft. Living Area" shown for Cape Cod style plans assumes completion of total available square footage on the upper level. Dormers noted as standard are included in the upper level sq. ft.optional dormer square footage is not. Finish materials and fixtures are not included. The proposed upper level must be site-finished by your selected builder.

Coastal Lifestyle

Floor plan exterior dimensions and interior room sizes are generally accurate but may have been "rounded" for brochure plans. Always refer to Ritz-Craft provided prints for actual dimensions.



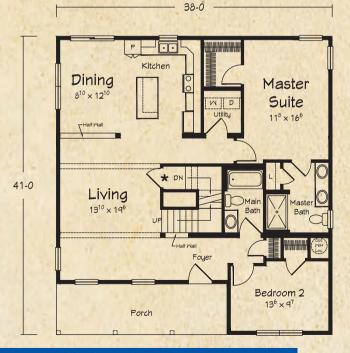
the Cute Cottage III CAPE PLAN

The name says it all and "cute works". This open floor plan home can provide plenty of family living space or start out small and expand later. The Cute Cottage combines exterior curb appeal and interior livability within a "small footprint" design.

Shown with integral porch area and optional 9/12 roof.

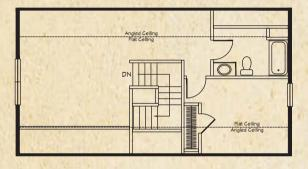
Cute Cottage III Main Level

3 Bedrooms • 3 Baths 2172 sq. ft. Living Area (includes 775 sq. ft. of upper level area)



For elevated piling/pier foundations, a site built enclosed entry from grade level can be built at stair areas showing * symbol.

Cute Cottage III Upper Level



7/12 tri-mod roof pitch is standard. Optional 9/12 available.

Total "sq. ft. Living Area" shown for Cape Cod style plans assumes completion of total available square footage on the upper level. Dormers noted as standard are included in the upper level sq. ft.–optional dormer square footage is not. Finish materials and fixtures are not included. The proposed upper level must be site-finished by your selected builder.

*Exterior grade porch framing, deck materials and posts must be ordered as options or site-finished.

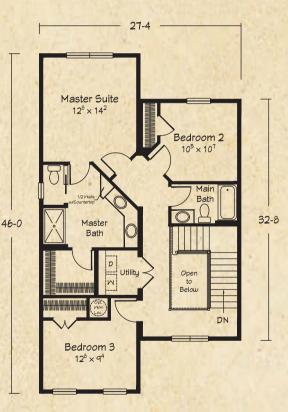


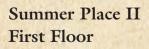


the Summer Place II TWO STORY PLAN

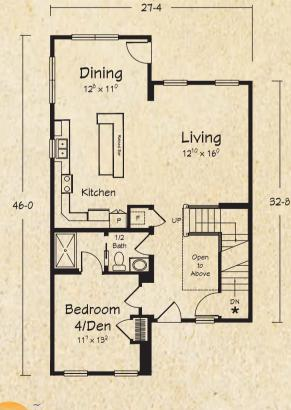
The perfect two story plan for enjoying views from the living/dining area, a rear deck or the elegant master suite. This spacious home plan will welcome your family and friends and be remembered as a place with special memories.

Summer Place II Second Floor





4 Bedrooms • 3 Baths 2232 sq. ft. Living Area



Floor plan exterior dimensions and interior room sizes are generally accurate but may have been "rounded" for brochure plans. Always refer to Ritz-Craft provided prints for actual dimensions.

10

Coastal Lifestyle

OLLECTION



Bedroom 2 Bedroom 4 $14^{\circ} \times 14^{\circ}$ $14^{\circ} \times 10^{5}$ Main Bath 2 ()40-0 38-8 * Bat DN Entry Level Living $10^{3} \times 20^{0}$ Bedroom 3 $14^{\circ} \times 12^{\circ}$ UF

30-0

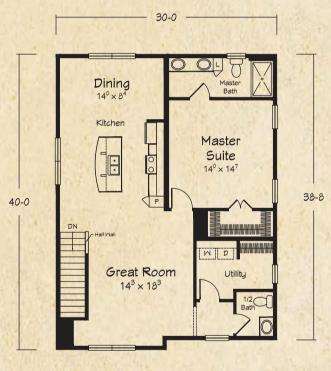
For elevated piling/pier foundations, a site built enclosed entry from grade level can be built at stair areas showing * symbol.

Artist's renderings depict homes as they may be built on a typical site. Renderings may show optional or site installed features. Some elevations include uniquely designed standard features. Refer to Ritz-Craft's "Coastal Lifestyle Benchmark Specifications & Shop Drawings" to review standard and optional features. Be sure to thoroughly discuss all aspects of your building project with your selected homebuilder.



Beach Haven III Second Floor


Nice upper level space includes kitchen/dining, great room and master suite for a "bird's eye view". Entry level bedrooms and baths are great for family and visiting friends.



Beach Haven III First Floor 4 Bedrooms • 3¹/₂ Baths

2354 sq. ft. Living Area

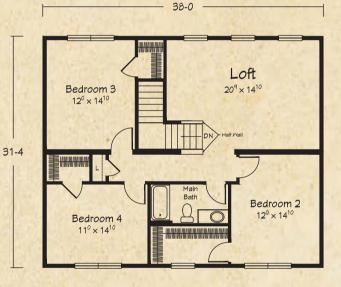




the Barnegat II TWO STORY PLAN

The classic Barnegat plan features the master suite and living areas on the main level with good access to add a great rear deck. Three nice upper level bedrooms and a huge loft room round out the plan.

Barnegat II Second Floor



Dining $12^4 \times 11^6$

P

Kitchen

38-0


Utility

D

Barnegat II First Floor 4 Bedrooms • 2½ Baths • Loft 2382 sq. ft. Living Area



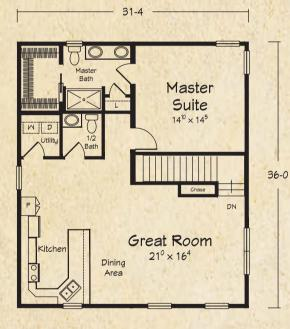
31-4

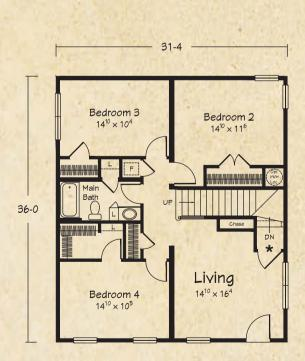


the Sea Gull III TWO STORY PLAN

This may be the perfect home for sites with a front porch view. By adding double-stacked front porches to this open plan you'll feel the breezes and see for miles.

Sea Gull III Second Floor






Alternate Kitchen/Dining Area

Sea Gull III First Floor

4 Bedrooms • 2½ Baths Baths 2256 sq. ft. Living Area

For elevated piling/pier foundations, a site built enclosed entry from grade level can be built at stair areas showing * symbol.

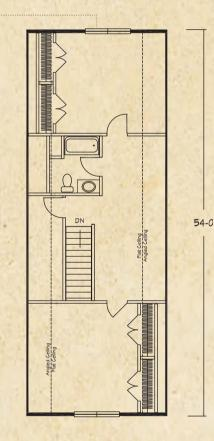




the Spinnaker III CAPE PLAN

The Spinnaker provides large home features within a small footprint. The open floor plan includes both formal and casual dining areas and large bedrooms with great closet space.

Spinnaker III Upper Level



Spinnaker III Main Level

12/12 pitch roof

is standard.

Total "sq. ft. Living Area" shown

completion of total available

for Cape Cod style plans assumes

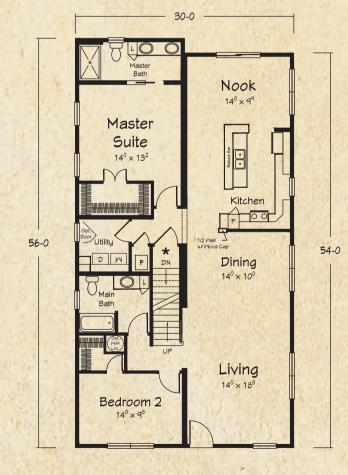
square footage on the upper level. Dormers noted as standard are included in the upper level sq. ft.– optional dormer square footage is

not. Finish materials and fixtures

are not included. The proposed upper level must be site-finished

by your selected builder.

4 Bedrooms • 3 Baths 2730 sq. ft. Living Area (includes 1080 sq. ft. of upper level area)



Floor plan exterior dimensions and interior room sizes are generally accurate but may have been "rounded" for brochure plans. Always refer to Ritz-Craft provided prints for actual dimensions.

14

Coastal Lifestyle

OLLECTION



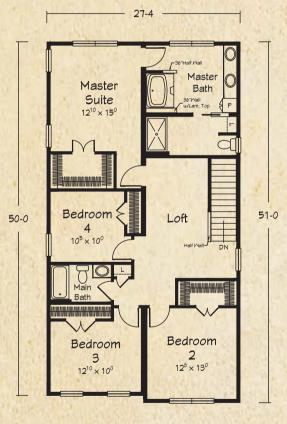
27-4

Shown with site built front porch.

the Buena Vista II TWO STORY PLAN

The beautifully open floor plan of the Buena Vista is designed to provide spectacular views from the rear facing living and master suite areas. This large family home is spacious and elegant.

Buena Vista II Second Floor



Buena Vista II First Floor

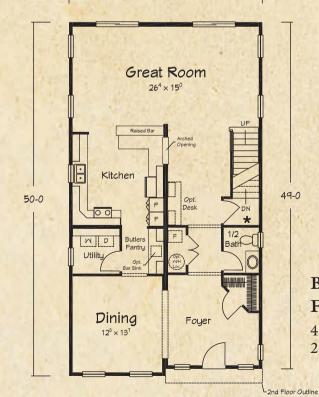
4 Bedrooms • 21/2 Baths • Loft 2733 sq. ft. Living Area


For elevated piling/pier foundations, a site built enclosed entry from grade level can be built at stair areas showing * symbol.

Artist's renderings depict homes as they may be built on a typical site. Renderings may show optional or site installed features. Some elevations include uniquely designed standard features. Refer to Ritz-Craft's "Coastal Lifestyle Benchmark Specifications & Shop Drawings" to review standard and optional features. Be sure to thoroughly discuss all aspects of your building project with your selected homebuilder.

49-0







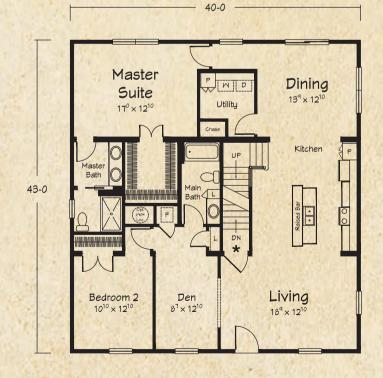
the Sailview III CAPE PLAN

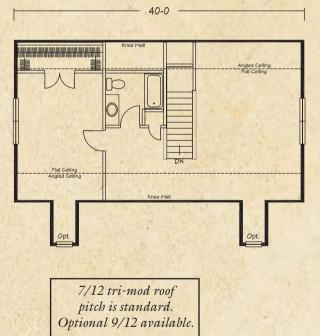
This compact plan has cute exterior curb appeal coupled with an open, spacious interior layout. By site finishing the upper level, you can gain a fourth bedroom, huge loft room and lots of storage.

Sailview III Upper Level

Sailview III Main Level

3 Bedrooms • 3 Baths 2741 sq. ft. Living Area (includes 1021 sq. ft. of upper level area)





Total "sq. ft. Living Area" shown for Cape Cod style plans assumes completion of total available square footage on the upper level. Dormers noted as standard are included in the upper level sq. ft.–optional dormer square footage is not. Finish materials and fixtures are not included. The proposed upper level must be site-finished by your selected builder.

Floor plan exterior dimensions and interior room sizes are generally accurate but may have been "rounded" for brochure plans. Always refer to Ritz-Craft provided prints for actual dimensions.

Coastal Lifestyle

OLLECTION





Your approved Ritz-Craft Homebuilder:





Approved homebuilders are independent business entities and are not agents of Ritz-Craft Corporation.

Due to occasional updating of building codes and Ritz-Craft's continuous product improvement, specifications are subject to change without prior notification. Be sure to request a copy of current specifications from your selected homebuilder.

©2021 Ritz-Craft Corporation. 021521